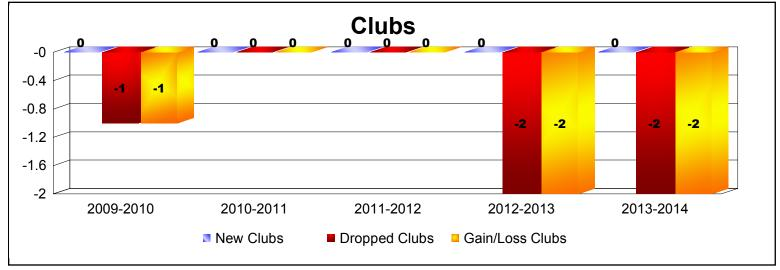
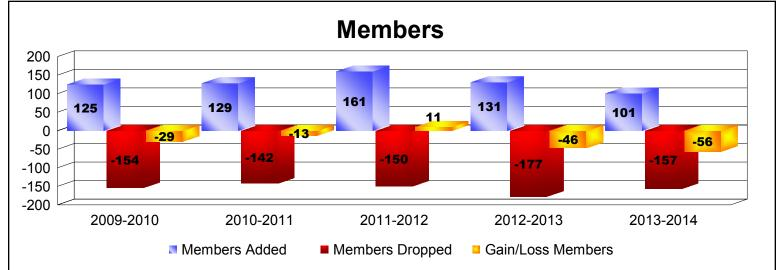
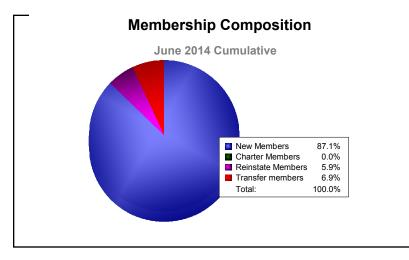
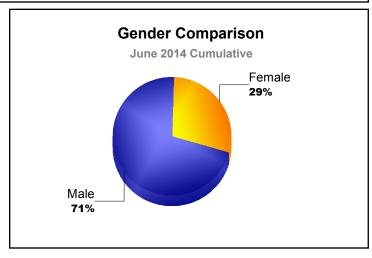
| Year | New Clubs | Dropped Clubs | Gain/ Loss Clubs | New Members | Charter Members | Reinstate Members | Transfer Members | Total Member Added | Total Members Dropped | Gain/ Loss Members |
|-----------|--------------|------------------|------------------------|----------------|--------------------|----------------------|---------------------|--------------------------|-----------------------------|--------------------------|
| 2009-2010 | 0 | -1 | -1 | 108 | 0 | 6 | 11 | 125 | -154 | -29 |
| 2010-2011 | 0 | 0 | 0 | 104 | 0 | 14 | 11 | 129 | -142 | -13 |
| 2011-2012 | 0 | 0 | 0 | 131 | 0 | 13 | 17 | 161 | -150 | 11 |
| 2012-2013 | 0 | -2 | -2 | 109 | 0 | 3 | 19 | 131 | -177 | -46 |
| 2013-2014 | 0 | -2 | -2 | 88 | 0 | 6 | 7 | 101 | -157 | -56 |
| Average | 0 | -1 | -1 | 108 | 0 | 8 | 13 | 129 | -156 | -27 |



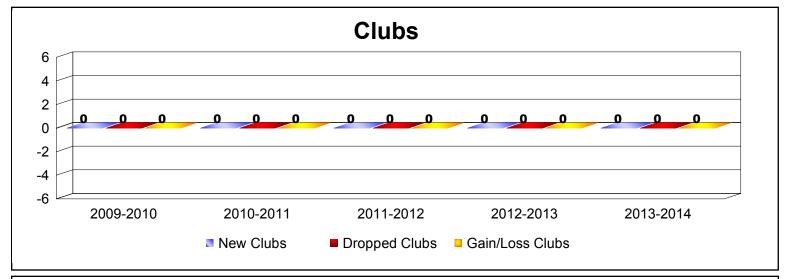


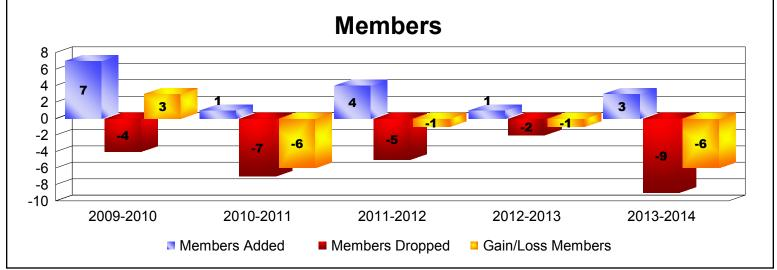


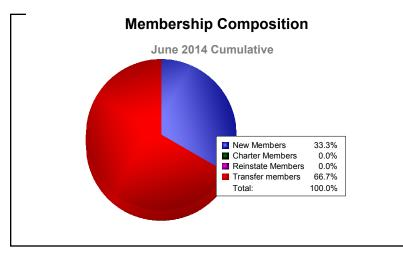


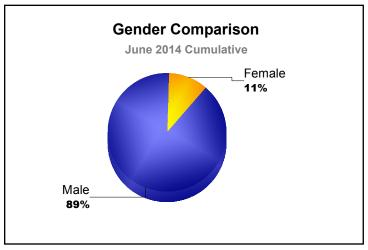
MBR0065 Page 1 of 2 9/2/2014 12:29:30PM

| Year | New Clubs | Dropped Clubs | Gain/ Loss Clubs | New Members | Charter Members | Reinstate Members | Transfer Members | Total Member Added | Total Members Dropped | Gain/ Loss Members |
|-----------|--------------|------------------|------------------------|----------------|--------------------|----------------------|---------------------|--------------------------|-----------------------------|--------------------------|
| 2009-2010 | 0 | 0 | 0 | 7 | 0 | 0 | 0 | 7 | -4 | 3 |
| 2010-2011 | 0 | 0 | 0 | 1 | 0 | 0 | 0 | 1 | -7 | -6 |
| 2011-2012 | 0 | 0 | 0 | 4 | 0 | 0 | 0 | 4 | -5 | -1 |
| 2012-2013 | 0 | 0 | 0 | 1 | 0 | 0 | 0 | 1 | -2 | -1 |
| 2013-2014 | 0 | 0 | 0 | 1 | 0 | 0 | 2 | 3 | -9 | -6 |
| Average | 0 | 0 | 0 | 3 | 0 | 0 | 0 | 3 | -5 | -2 |









MBR0065 Page 2 of 2 9/2/2014 12:29:30PM